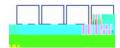
Financial Statements of

NORTHERN COLLEGE OF APPLIED ARTS AND TECHNOLOGY

And Independent Auditors' Report thereon Year ended March 31, 2020



92

466

a

#\@@

800

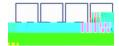
INDEPENDENT AUDITORS' REPORT

To the Governors of The Northern College of Applied Arts and Technology

Opinion

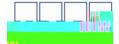
We have audited the financial statements of The Northern College of Applied Arts and Technology (the Entity), which comprise:

- the statement of financial position as at March 31, 2020
- the statement of operations and changes in net assets (deficit) for the year then ended
- the statement of remeasurement gains and losses for the year then ended
- the statement of cash flows for the year then ended
- and the notes and schedules to the financial statements, including a summary of significant accounting pold pold pola p-1. poerTc -Td(signific-0.003cHere001fope gaferral)o1, 2j0.T



Responsibility of Management and Those Charged with Governance for the Financial Statements

Management is responsible for the preparation and fair presentation of the financial statements in accordance with Canadian accounting standards for not-for-profit organizations, and for such internal control as management determines is necessary to enable the preparation of financial stat



- Conclude on the appropriateness of management's use of the going concern basis of accounting and, based on the audit evidence obtained, whether a material uncertainty exists related to the events or conditions that may cast significant doubt on the Entity's ability to continue as a going concern. If we conclude that a material uncertainty exists, we are required to draw attention in our auditors' report to the related disclosures in the financial statements or, if such disclosures are inadequate, to modify our opinion. Our conclusions are based on the audit evidence obtained up to the date of our auditors' report. However, future events or conditions may cause the Entity's to cease to continue as a going concern.
- Evaluate the overall presentation, structure and content of the financial statements, including the disclosures, and whether the financial statements represent the underlying transactions and events in a manner that achieves fair presentation.
- We communicate with those charged with governance regarding, among other
 matters, the planned scope and timing of the audit and significant audit findings,
 including any significant deficiencies in internal control that we identify during our
 audit.

Chartered Professional Accountants, Licensed Public Accountants

Sudbury, Canada June 18, 2020

Statement of Financial Position

March 31, 2020, with comparative information for 2019

		2020		2019
Assets				
Current assets: Cash and cash equivalents Accounts receivable Grants receivable Inventories and prepaid expenses Investments (note 2)	\$	119,424,385 2,209,363 1,795,440 328,048 6, 129,832,489	\$	54,005,383 1,484,256 3,637,855 183,606 6.322,292 65,633,392
Capital assets (note 3)		50,390,684		47,426,467
	\$	180,223,173	\$	113.059.859
Liebilities and Not Assets (Definit)				
•				
\	-		-	İ
				j j
•				4
y				
l'éty	_			
н				j
Accounts payable and accrued liabilities (note 4) Vacation and leave payable (note 5) Deferred contributions (note 7)	\$	62,807,809 2,211,753 20,115,126 85,134,688	\$	23,614,787 2,159,218 9.655.996 35,430,001
Employee future benefit (note 5) Deferred capital contributions (note 8)		1,248,000 36.793.029 123,175,717		1,313,000 37.370.941 74,113,942
Net assets (deficit): Unrestricted: Operating Employment-related Capital (note 9) Restricted and endowment (schedule)		4,433,225 (3,459,753) 13,597,655 42,797,044		2,171,162 (3,472,218) 10,055,526 29,957,730

Statement of Operations and Changes in Net Assets (Deficit)

Year ended March 31, 2020, with comparative information for 2019

	Unrestricted		Equity in	Equity in Restricted		
		Employment-	capital	and	2020	2019
	Operating	related	assets	Endowment	Total	Total
	(Schedules)			(Schedule)		
Revenue:						
Grants	\$ 22,296,543	-	-	-	22,296,543	26,978,774
Tuition fees	14,179,232	-	-	-	14,179,232	10,968,718
Ancillary	2,585,334	-	-	-	2,585,334	2,477,898
International programs and other Amortization of deferred	23,984,284	=	-	-	23,984,284	17,801,312
capital contributions (note 8)	-	-	2,171,975	-	2,171,975	1,774,310
Restricted	-	-	-	1,609,272	1,609,272	901,171
Investment income	134	-	-	1,358,758	1,358,892	1,144,396
	63,045,527	-	2,171,975	2,968,030	68,185,532	62,046,579
Expenses:						
Academic	25,376,341	-	-	-	25,376,341	23,867,038
Administration	5,513,724	-	-	-	5,513,724	5,521,770
Student services	6,915,923	-	-	-	6,915,923	5,867,027
Plant and property	2,373,798	-	-	-	2,373,798	2,538,228
Community services	588,779	-	-	-	588,779	626,309
Employment training programs	2,884,084	-	-	-	2,884,084	3,461,866
Ancillary	2,335,755	-	=	-	2,335,755	2,472,554
Amortization of capital assets	-	-	3,003,838	-	3,003,838	2,353,311
Restricted	-	-	-	617,730	617,730	401,283
Employee future benefits and vacation	-	(12,465)	-	-	(12,465)	93,585
	45,988,404	(12,465)	3,003,838	617,730	49,597,507	47,202,971
Excess (deficiency) of	17.057.100	40.405	(004.000)	0.050.000	40.500.005	44.040.000
revenue over expenses	17,057,123	12,465	(831,863)	2,350,300	18,588,025	14,843,608
Net assets (deficit), beginning of year	2,171,162	(3,472,218)	10,055,526	29,957,730	38,712,200	23,478,032
Endowment contributions	-	-	-	67,946	67,946	390,560
Transfer of capital assets (note 9)	(1,085,060)	-	4,373,992	(3,288,932)	-	-
Transfer to restricted funds	(13,710,000)	-	-	13,710,000	-	-
Net assets (deficit), end of year	\$ 4,433,225	(3,459,753)	13,597,655	42,797,044	57,368,171	38,712,200

See accompanying notes to financial statements.

Statement of Remeasurement Gains and Losses

Year ended March 31, 2020, with comparative information for 2019

	2020	2019
Accumulated remeasurement gains at beginning of year	\$ 233,717	146,613
Realized losses attributable to:		
Equity investments	(86,286)	(15,572)
Unrealized gains (losses) attributable to:		
Equity investments	(468,146)	102,676
Net remeasurement gains (losses) for the year	(554,432)	87,104
Accumulated remeasurement gains (losses) at end of year	\$ (320,715)	233,717

See accompanying notes to financial statements.

Statement of Cash Flows

2020		2019
\$ 18,588,025	\$	14,843,608
(2,171,975)		(1,774,310)
3,003,838		2,353,311
(554,432)		8 ⁄⁄7i, 5\09] T-B2.554 -1.241 T
\$	\$ 18,588,025 (2,171,975) 3,003,838	\$ 18,588,025 \$ (2,171,975) 3,003,838

Notes to Financial Statements

Year ended March 31, 2020

1. Significant accounting policies (continued):

(e) Capital assets:

Capital asset purchases are recorded at cost. Contributed capital assets are recorded at fair value at the date of contribution when the fair value is reasonably determinable. Otherwise, contributed capital assets are recorded at a nominal value. Repairs and maintenance costs are charged to expenditures. Betterments, which extend the estimated life of a capital asset, are capitalized. When a capital asset no longer contributes to the College's ability to provide services, it is written down to its residual value. Amortization of capital assets is recorded on the straight-line basis over the following periods:

Buildings
Site improvements and betterments

40 years

20 years

Notes to Financial Statements

Year ended March 31, 2020

1. Significant accounting policies (continued):

(g) Use of estimates:

The preparation of financial statements requires management to make estimates and assumptions that affect the reported amounts of assets and liabilities and disclosure of contingent assets and liabilities at the dates of the financial statements and the reported amounts of revenues and expenses during the reporting periods. Significant items subject to such estimates and assumptions include the carrying value of capital assets, valuation allowances for accounts receivables; and obligations related to employee future benefits. Actual results could differ from those estimates. These estimates are reviewed periodically, and, as adjustments become necessary, they are reported in earnings in the year in which they become known.

(h) Student organizations:

These financial statements do not reflect the assets, liabilities and results of operations of the various student organizations at the College.

(i) Financial instruments:

All financial instruments are initially recorded on the statement of financial position at fair value.

All investments held in equity instruments that trade in an active market are recorded at fair value. Management has elected to record investments at fair value as they are managed and evaluated on a fair value basis. Unrealized changes in fair value are recognized in the statement of remeasurement gains and losses until they are realized, when they are transferred to the statement of operations.

Transaction costs incurred on the acquisition of financial instruments measured subsequently at fair value are expensed as incurred.

Financial instruments are classified into fair value hierarchy Levels 1, 2 or 3 for the purposes of describing the basis of the inputs used to determine the fair market value of those amounts recorded, as described below:

Level 1	Fair value measurements are those derived from quoted prices (unadjusted) in active markets for identical assets or liabilities
Level 2	Fair value measurements are those derived from market-based inputs other than quoted prices that are observable for the asset or liability, either directly or indirectly
Level 3	Fair value measurements are those derived from valuation techniques that include inputs for the asset or liability that are not based on observable market data

Notes to Financial Statements

Year ended March 31, 2020

Notes to Financial Statements

Year ended March 31, 2020

5.	Employ	yment	related	obligations:

2020	2019

Vacation and leave payable oS2.8 48.18 ee98.18[\$)1215 (Em2,211,753 \$)1689.9Em2,159,21873.1 payable

Notes to Financial Statements

Year ended March 31, 2020

5. Employment related obligations (continued):

The unamortized actuarial loss is amortized over the expected average remaining service life as listed below:

Accumulated sick leave benefit plan entitlements

Academic – 10.8 years

Support – 11.4 years

Employee future benefits

11.4 years

The significant actuarial assumptions adopted in estimating the College's accrued benefit liability are as follows:

2020	2019
2.2% 2.0%	2.2% 2.0%
	2.2%

Other employee future benefits:

The College maintains defined benefit and defined contribution plans providing other retirement and employee future benefits to most of its employees.

Notes to Financial Statements

Year ended March 31, 2020

5. Employment related obligations (continued):

Information about the College's post-employment benefits is as follows:

	2020	2019
Liability for employee future benefits Fair value of plan asset	\$ 385,000 (79,000)	\$ 381,000 (64,000)
Funded status	\$ 306,000	\$ 317,000

The significant actuarial assumptions adopted in measuring the College's accrued benefit obligation include a discount rate of 2.2% (2019 - 2.2%). The average retirement age in the College System is assumed to be 63 and the liability has been recalculated as a result of a separation of the benefit pool for retirees and those on long-term disability from active employees.

For measurement purpose, the annual rate of increase in the per capita cost of covered health care benefits was assumed as follows:

	Other benefit
	plans
Drug Hospital Other medical Dental	8.0% (grading to 4% in 2040) 4.0% 4.0% 4.0%

6. Bank borrowing facilities:

The College's bank borrowing facilities provide for the following:

- i) \$1,000,000 operating line of credit bearing interest at prime less 0.5%
- ii) \$1,000,000 lease line of credit for equipment financing, with the interest rate determined at time the financing is drawn

There have been no amounts drawn on either line of credit noted above at March 31, 2020 (2019 - \$Nil). The bank borrowing facilities are secured by a general security agreement.

Notes to Financial Statements

Year ended March 31, 2020

7. Deferred contributions:

Details of the continuity of these funds are as follows:

	2020	2019
Balance, beginning of year	\$ 9,655,996	\$ 5,686,071
Additional contributions received	19,465,879	7,374,921
Amounts taken into revenue	(9,006,749)	(3,404,996)
Balance, end of year	\$ 20,115,126	\$ 9,655,996

8. Deferred capital contributions:

Deferred capital contributions represent the unamortized balances of donations and grants received for capital asset acquisitions. Details of the continuity of these funds are as follows:

	2020	2019
Balance, beginning of year	\$ 37,370,941	\$ 32,785,808
Additional contributions received	1,594,063	6,359,443
Amounts amortized into revenue	(2,171,975)	(1,774,310)
	Φ 00 700 000	A 07 070 044
Balance, end of year	\$ 36,793,029	\$ 37,370,941

Notes to Financial Statements

Year ended March 31, 2020

9. Capital fund:

a) The equity in capital assets is calculated as follows:

	2020	2019
Capital assets Amounts financed by:	\$ 50,390,684	\$ 47,426,467
Unamortized deferred capital contributions	(36,793,029)	(37,370,941)
	\$ 13,597,655	\$ 10,055,526

b) Transfer for capital assets:

	2020	2019
Purchase of capital assets Amounts funded by deferred capital contributions	\$ 5,968,055 (1,594,063)	\$ 12,533,988 (7,743,267)
	\$ 4,373,992	\$ 4,790,721

10. Pension plan:

Contributions made by the College during the year amounted to \$2,596,271 (2019 - \$2,524,698).

Substantially all of the employees of the College are members of the Colleges of Applied Arts and Technology ("CAAT") Pension Plan (the "Plan"), which is a multi-employer defined benefit pension plan available to all eligible em

Notes to Financial Statements

Year ended March 31, 2020

11. Restricted funds:

The following information outlines expendable funds available for awards of the Ontario Student Opportunity Trust Fund 1 (OSOTF I), the Ontario Student Opportunity Trust Fund II (OSOTF II) and Ontario Trust for Student Support Fund (OTSS) matching program and other endowments.

Schedule of changes in expendable funds available for awards

For the year ended March 31

	Balance, Beginning of Year	Investment Income, net of expenses	Bursaries awarded	Balance, End of Year
OSOTF I (Bursaries awarded – 294; 2019 - 275)	\$ 566,391	612,982	(166,878)	1,012,495
OSOTF II (Bursaries awarded – 112; 2019 - 36)	139,613	132,122	(37,087)	234,648
OTSS (Bursaries awarded - 67; 2019 - 43)	282,962	225,101	(42,825)	465,238
Other (Bursaries awarded – 19; 2019 – 10)	227,628	257,564	(34,300)	450,892
	\$ 1,216,594	1,227,769	(281,090)	2,163,273

12. Commitments:

- (a) The College has a five year lease with the Attorney General for a section of its Kirkland Lake campus for a courthouse at \$155,952 per year. The lease expires November 2023.
- (b) The College has entered into agreements to lease certain premises and equipment.

The total annual minimum lease payments to maturity are approximately as follows:

2021	\$ 431,861
2022	373,632
2023	271,247
2024	332,414
2025	49,200
	\$ 1,458,354

Notes to Financial Statements

Year ended March 31, 2020

13. Changes in non-cash working capital:

	2020	2019
Decrease (increase) in accounts receivable	\$ (725,107)	\$ 316,354
Decrease (increase) in grants receivable Increase in inventories and prepaid expenses	1,842,415 (144,442)	(2,254,760) (91,098)
Increase in accounts payable and accrued liabilities Increase in vacation and leave payable	39,193,022 52,535	7,989,341 126,585
	\$ 40,218,423	\$ 6,086,422

14. Contingency:

The College is involved in certain legal matters and litigation, the outcomes of which are not presently determinable. The loss, if any, from these contingencies, will be accounted for in the periods in which the matters are resolved.

Various College funding sources require the ability to assess revenue and expenditures for eligibility subsequent to year-end. Management believes that they have accounted for all revenues and expenditures appropriately. Any repayment of funds would be accounted for in the period of resolution.

15. Guarantees:

In 2015, Campus Development Corp. ("CDC") constructed a 64-bed residence on the College's Haileybury Campus. CDC has leased the property from the College for 90 years. The College has guaranteed 100% occupancy of the residence to CDC to 2035 at an annual cost of \$6,250 per bed. This amount increases by the amount of the Consumer Price Index per year. Profit sharing with the College commences in the 26th year. At the termination of the lease, the residence is surrendered to the College.

Notes to Financial Statements

Year ended March 31, 2020

16. Financial instruments:

(a) Credit risk:

Credit risk refers to the risk that a counterparty may default on its contractual obligations resulting in a financial loss. The College is exposed to this risk relating to its cash and accounts receivable. The College holds its cash accounts with federally regulated chartered banks who are insured by the Canadian Deposit Insurance Corporation. In the

Notes to Financial Statements

Year ended March 31, 2020

16. Financial instruments (continued):

(c) Interest rate risk:

Interest rate risk is the potential for financial loss caused by fluctuations in fair value or future cash flows of financial instruments because of changes in market interest rates.

The College is exposed to this risk through its interest bearing investments.

The College's corporate and government bonds have interest rates ranging from 1.25% to 5.75% with maturities ranging from December 18, 2020 to June 15, 2027.

At March 31, 2020, a 1% fluctuation in interest rates, with all other variables held constant, would have an estimated impact on the fair value of fixed income investments of \$36,042.

(d) Equity risk:

Equity risk is the uncertainty associated with

Notes to Financial Statements

Year ended March 31, 2020

17. Capital disclosures:

The College considers its operating capital to consist of net assets invested in capital assets, internally restricted net assets and unrestricted net assets. The College's overall objective for its capital is to fund capital assets, future projects and ongoing operations. The College manages its capital by appropriating amounts to internally restricted net assets for anticipated future projects, contingencies and other capital requirements.

The College also considers its endowments, as part of its capital. The College's objective with regards to endowments is to grow the endowment principal and maximize investment income to increase funding for student aid.

The College may not incur a deficit without the approval of the Minister of Colleges and Universities of Ontario. The College would be required to eliminate any accumulated deficit within a prescribed period of time.

The College is not subject to any other externally imposed capital requirements and its approach to capital management remains unchanged from the prior year.

18. Effect of COVID:

On January 30, 2020, the World Health Organization ("WHO") announced a global health emergency because of a new strain of coronavirus, the "COVID-19 outbreak". In March 2020, the WHO classified the COVID-19 outbreak as a pandemic, based on the rapid increase in exposure globally. As a result of this, on March 23, 2020, the government of Ontario ordered the closure of all non-essential businesses effective March 24, 2020, through to at least May 29, 2020. In addition, the Canadian government has imposed travel restrictions to Canada until further notice.

On March 16, the College closed its campuses and learning sites and they remain closed to the date of the auditor's report. The plan for continuing education throughout the summer and fall semesters offered by the College will be through online curriculum which could have implications on number of course offerings, enrollment and ancillary revenues.

A significant portion of the College's tuition revenues is derived from international students. If the Canadian border remains closed, this will impact the College's ability to earn revenue from International students who choose to defer their studies until in class sessions resume and travel restrictions are lifted.

As the impacts of COVID-19 continue, there could be further impact on the College, its students and funding sources. Management is actively monitoring the effect on its financial condition, liquidity, operations, suppliers, and workforce. Given the daily evolution of the COVID-19 outbreak and the global responses to curb its spread, the College is not able to fully estimate the effects of the COVID-19 outbreak on its results of operations, financial condition, or liquidity at this time.

Schedule of Continuity of Restricted and Endowment Funds

Year ended March 31, 2020

Restricted Funds

	Balance, March 31, 2019	Additions, transfers and Investment Income	Bursaries and other disbursements	Balance, March 31, 2020
Leaders of Tomorrow	\$ 114,182	112,297	23,500	202,979
Endowment income	1,102,412	1,115,472	257,590	1,960,294
Expendable funds	1,216,594	1,227,769	281,090	2,163,273
J.H. Drysdale Award	93,833	20,590	1,500	112,923
Other	2,738,194	1,557,671	335,172	3,960,693
Ancillary	4,525,527	3,512,000	1,335,062	6,702,465
Capital projects and operational initiatives	15,878,644	10,360,000	1,953,838	24,284,806
	\$ 24,452,792	16,678,030	3,906,662	\$ 37,224,160

Endowment Funds

	Balance, March 31, 2019	Additions	Transfers	Balance, March 31, 2020
OSOTF I	\$ 2,748,800	4,000	-	\$ 2,752,800
OSOTF II	592,475	-	-	592,475
OTSS	1,009,422	11,200	-	1,020,622
Other	1,154,241	52,746	-	1,206,987
	\$ 5,504,938	67,946	-	\$ 5,572,884
Total restricted and endowment funds	\$ 29,957,730	16,745,976	3,906,662	\$ 42,797,044

Schedule of Operating Fund Revenues

	2020	2019
Grants:		
Post secondary:		
General operating grant	\$ 4,193,921	\$ 6,414,101
International student recovery	(578,250)	(391,500)
Special support grants	8,530,165	9,651,536
Second Career / WSIB grants	235,744	370,317
Grant for municipal taxation	57,600	69,675
Premise rental grant	151,679	113,818
	12,590,859	16,227,947
Employment and literacy:		
Apprenticeship	1,089,292	1,065,909
Literacy and Basic Skills	2,404,658	2,601,048
Employment programs	3,142,740	4,062,154
	6,636,690	7,729,111
Special purpose grants:		
Special purpos6P41.241 Td2gra8		

Schedule of Operating Expenses by Cost Object

						Employment		
			Student	Plant and	Community	Training	Total	Total
	Academic	Administration	Services	Property	Services	Programs	2020	2019
Academic salaries	\$ 12,853,721	-	173,486	-	-	-	\$ 13,027,207	\$ 12,085,509
Administration salaries	1,148,473	1,856,235	290,678	86,634	-	178,505	3,560,525	3,166,222
Support salaries	3,134,658	1,234,313	2,640,525	701,914	428,672	1,399,894	9,539,976	9,345,982
Stipends and allowances	-	-	226,753	-	-	581,850	808,603	1,090,062
Fringe benefits	3,448,465	751,085	734,900	178,176	94,488	439,143	5,646,257	5,370,804
Instructional supplies	1,930,027	21,786	170,737	-	6,925	11,150	2,140,625	1,884,441
Field work	13,194	-	-	-	20,946	-	34,140	39,572
Staff employment	-	65,072	-	-	-	-	65,072	70,778
Professional development	2,747	55,896	13,371	-	-	6,110	78,124	98,147
Travel	243,947	94,842	152,143	8,728	-	13,697	513,357	534,752
Promotion and advertising	47,280	48,929	1,156,261	-	-	18,540	1,271,010	760,783
Equipment maintenance	25,279	29,476	-	33,92194	1,842	-	-	34645,072

Schedule of Ancillary Revenue and Expenses

		2020		2019
Bookstore Operations				
Revenue	\$	83,208	\$	70,056
Operating expense		15,742		17,979
Excess of revenue over expense	\$	67,466	\$	52,077
Student Residence Operations				
Revenue: Rent Service charges Expense:	\$	295,250 36,194 331,444	\$	253,093 36,837 289,930
Operating Deficiency of revenue ever expense	φ	469,770	¢	470,391
Deficiency of revenue over expense	\$	(138,326)	\$	(180,461)